DESCRIPTION

CHIRON is a high-efficiency, compact linear luminaire designed for wall washing, uplighting, and floodlighting effects. Its surface-mounted thin profile offers a neat solution for narrow spaces. With up to three unique lengths and several optical distributions, CHIRON can be used for a multitude of applications, ranging from recessed step and accent lighting to facade illumination. The anodized aluminum finish provides a distinct upscale appearance that discreetly complements its surroundings. CHIRON B with integral driver is available in four static white color temperatures: 2200K, 2700K, 3000K, and 4000K. Complimentary Chiron models with remote driver are also available in RGBW and dynamic white models.

Date:	_ Type:	Catalog Number:
Project Name:		



ORDERING INFORMATION

LUMINAIRE							
MODEL	ССТ	CONTROL	CABLE	VOLTAGE	OPTIC	OPTION	
CHRN2-BI Chiron 2 B Integral 2'	22K 2200K	DIM 0-10v Dimming ¹	M Monocable Without Connectors ¹	UNV 120-277v	SP Spot 8°	LVR Honecyomb Louver	
CHRN3-BI Chiron 3 B Integral 3'	27K 2700K	ON-OFF On/Off ²	P Power In/Power Out Cable ²		NB Narrow 22°		
CHRN4-BI Chiron 4 B Integral 4'	30K 3000K				MB Medium 32°		
	40K 4000K				WB Wide 54°		
					EW Extra-Wide 60°		
					ELH Elliptical Horizontal 40° x 22°		
1040 Standard Burning Burning Burning Burning							

¹0-10v Dimming Requires "M" Cable.

²On/Off Control Requires "P" Cable.

Custom solutions are available; consult factory via phone at (864) 487-3535 ext. 258 or via email at DesignServices@EXP-Brands.com.

See Page 3 for ordering information of required and available accessories.





ww

Wall Wash 32° x 23°

CHIRON B INTEGRAL





		CHIRON 2 B	CHIRON 3 B	CHIRON 4 B				
PHYSICAL	HOUSING	Die-Cast Aluminum						
	LENS		Tempered Glass					
	FINISH	Anodized Aluminum						
	MOUNTING	Surface Mount With Available Accessories (see page three for more information)						
	DRIVER LOCATION	Integral Driver						
	DIMENSIONS	241/8" L x 13/8" W x 21/8" H	36½" L x 1¾" W x 2½" H	48¾" L x 1¾" W x 2½" H				
	WEIGHT	2.6 Pounds	3.7 Pounds	4.6 Pounds				
	OPERATING TEMPERATURE	-40°F to 122°F (-40°C to 50°C)						
ELECTRICAL	POWER	23 Watts	34 Watts	45 Watts				
	CURRENT	0.19 Amps @ 120 Volts 0.08 Amps @ 277 Volts	0.28 Amps @ 120 Volts 0.12 Amps @ 277 Volts	0.38 Amps @ 120 Volts 0.16 Amps @ 277 Volts				
	CONTROL	0 to 10v Dimming or On/Off						
	CABLE	P Cable: Power In/Out Cables for On-Off Control: 11" M Cable: Monocable Without Connectors for Dimming Control: 11"						
	CONNECTION KITS	P Cable: GRIVEN-CON-KIT-8323 M Cable: GRIVEN-CON-KIT-8326						
PHOTOMETRIC	LED	Static White 2200K, 2700K, 3000K, or 4000K						
	LUMEN MAINTENANCE	L90 > 150,000 Hours*						
	LIGHT CONTROL ACCESSORIES	Honeycomb Louvers Available						
LIGHT		CHIRON 2 B	CHIRON 3 B	CHIRON 4 B				

LIGHT DISTRIBUTIONS		DISTRIBUTION	DEAM	CHIRON 2 B		CHIRON 3 B			CHIRON 4 B			
	ССТ		BEAM ANGLE	LUMENS	EFFICACY	MAX. CANDELA	LUMENS	EFFICACY	MAX. CANDELA	LUMENS	EFFICACY	MAX. CANDELA
		SPOT	8°	2014	88	80043	3022	89	120065	4028	90	160046
		NARROW	22°	1864	81	7322	2809	83	11131	3786	84	15002
	2700K	MEDIUM	32°	1907	83	4577	2861	84	6864	3815	85	9154
	&	WIDE	54°	1808	79	1952	2713	80	2929	3617	80	3905
	3000K	EXTRA WIDE	60°	1483	64	2060	2223	65	3089	2964	66	4119
		ELLIPTICAL	40° x 22°	1812	79	4630	2718	80	6945	3624	81	9262
		WALL WASH	32° x 23°	1867	81	5144	2801	82	7717	3735	83	10290
		SPOT	8°	2166	94	86065	3249	96	129097	4332	96	172129
	4000K	NARROW	22°	2004	87	7873	3020	89	11969	4071	90	16130
		MEDIUM	32°	2051	89	4920	3076	90	7381	4102	91	9844
		WIDE	54°	1945	85	2100	2917	86	3150	3889	86	4119
		EXTRA WIDE	60°	1594	69	2215	2391	70	3323	3188	71	4430
		ELLIPTICAL	40° x 22°	1949	85	4980	2923	86	7469	3898	87	9961
		WALL WASH	32° x 23°	2008	87	5533	3012	89	8299	4016	89	11065

CERTIFICATIONS	SAFETY	ETL Certified
	INGRESS PROTECTION	IP67
	IMPACT RATING	IK06
	WARRANTY	Five Year Limited Warranty

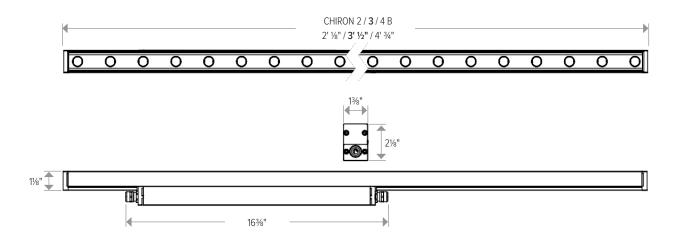
^{*} LED life may vary under actual field conditions due to external factors. Lifetime estimates are generated from actual testing in a controlled environment. Values are conservatively derived from those numbers.






DIMENSIONS

All dimensions are shown in inches unless otherwise noted.



ACCESSORIES

NOTE: Accessories are ordered and shipped separately from luminaire for field installation.

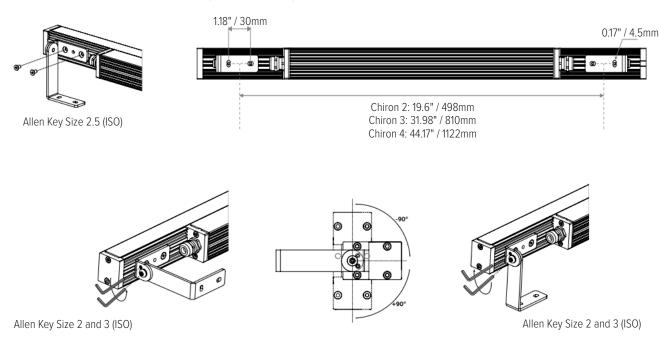


Consult factory for available remote power supply units.

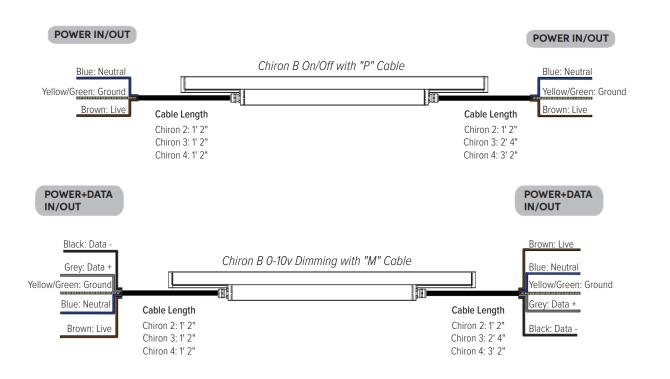


MOUNTING

Adjustable Mounting Brackets | CHRN-ADJ-MNT-BRKT



CABLE





CUSTOMIZE YOUR EXPERIENCE.

At Experience Brands, we believe every space deserves unique lighting elements. We proudly specialize in crafting solutions that reflect your personal vision. Our expert team is here to collaborate with you to design and implement customized features that elevate your environment.

Ready to Get Started? Email us at: DesignServices@exp-brands.com

